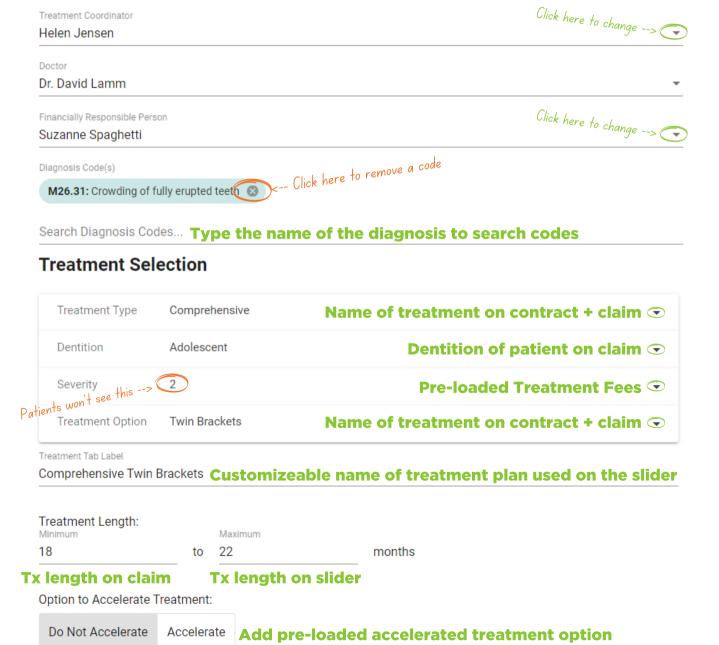


# **TREATMENT DETAILS PAGE**

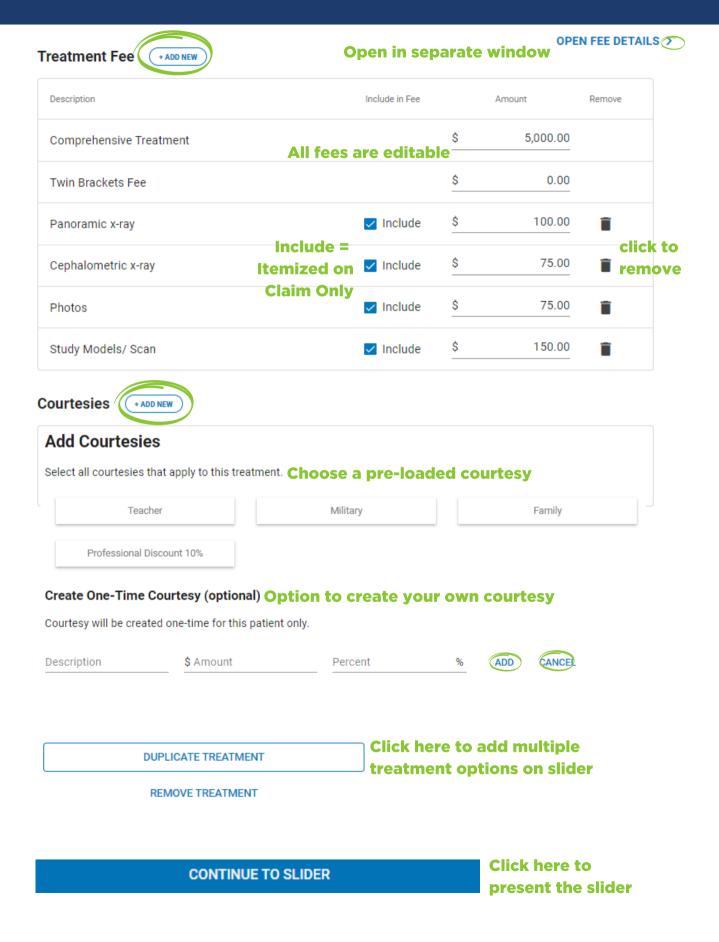
- To begin the treatment build process, make sure that the patient has completed forms and verified insurance.
- Review the Cheat Sheet and enter "Treatment Recommended" as the exam result.
- A real-time payment summary will be on the right side.
- TC + Doctor can't be changed after contract is signed.
- Your work automatically saves as you go.

# Payment Summary TREATMENT INVESTMENT Comprehensive - Twin Brackets \$5,000.00 ESTIMATED INSURANCE BENEFIT Metlife \$(\$1,975.00) DISCOUNTS Total Network Discount \$(\$150.00) Patient Responsibility \$2,875.00

#### **Exam Details**





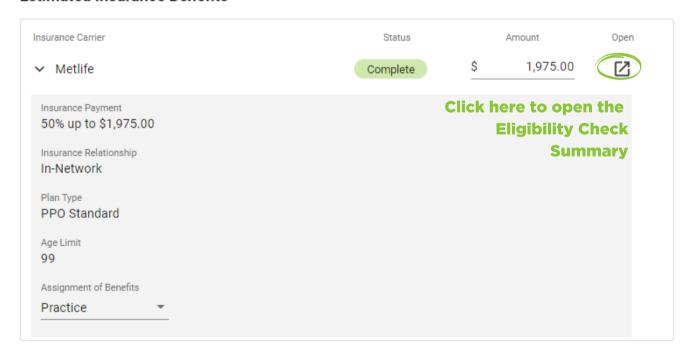




## **INSURANCE ESTIMATES & CALCULATIONS**

OrthoFi estimated insurance benefits are calculated on this page based on the treatments selected, benefits verified by OrthoFi, and the Doctor's network relationships with specific carriers.

### **Estimated Insurance Benefits**



# **INSURANCE NETWORK DISCOUNTS**

- Total in-network discount is calculated by comparing your <u>treatment fee</u> with <u>contracted rates</u> by <u>procedure code(s)</u> added by you.
- It is your practice's responsibility to maintain your network agreement with carriers, and select additional costs, etc. per your network specifications.
- OrthoFi software will not automatically adjust your treatment build by network.

